The Ultimate Guide to Getting Your First Tattoo

Getting your first tattoo can be an exciting and daunting experience. With so much to consider, it's important to do your research and plan ahead to ensure you have a positive experience. This guide will provide you with everything you need to know about getting your first tattoo, from choosing a design to aftercare.

Choosing a Design

One of the most important decisions you'll make is choosing a tattoo design. This is something that you'll have for the rest of your life, so it's important to choose something that you love and that has meaning to you. Here are a few things to consider when choosing a design:



Tips For Getting Your First Tattoo by Grace Divine

★ ★ ★ ★ 5 out of 5

Language : English

File size : 781 KB

Text-to-Speech : Enabled

Enhanced typesetting: Enabled

Print length : 30 pages

Lending : Enabled

Screen Reader : Supported



Your personal style. Your tattoo should reflect your own personal style and taste. If you're not sure what your style is, take some time to browse through tattoo magazines or online galleries.

- The meaning of the tattoo. Do you want your tattoo to have a special meaning or symbolism? If so, think about what's important to you and what kind of design would represent that.
- The placement of the tattoo. Where you place your tattoo will affect its visibility and how it looks. Think about where you want to be able to see your tattoo and how it will fit with your clothing.

Finding a Tattoo Artist

Once you've chosen a design, the next step is to find a tattoo artist. This is an important decision, as the artist will be responsible for creating your tattoo and ensuring that it's safe and well-executed. Here are a few things to consider when choosing a tattoo artist:

- Experience and portfolio. Look for an artist with experience in the style of tattoo you want. You can ask to see their portfolio to get an idea of their work.
- Reputation. Ask around for recommendations or read online reviews to see what others have said about the artist.
- Location and price. Consider the location of the tattoo shop and the artist's prices. You want to choose an artist that's convenient for you and that you can afford.

Preparing for Your Appointment

Once you've booked your appointment, there are a few things you can do to prepare:

 Get a good night's sleep. You'll need to be well-rested for your tattoo appointment.

- Eat a healthy meal. You'll need to have energy for your tattoo session.
- Bring something to entertain yourself. You may have to wait for your tattoo appointment, so bring a book, magazine, or other form of entertainment.

During Your Appointment

When you arrive at your appointment, the tattoo artist will start by preparing the area for tattooing. This may involve shaving the area and cleaning it with antiseptic. The artist will then transfer the design onto your skin using a stencil or freehand.

Once the design is in place, the artist will begin tattooing. This process can take anywhere from a few minutes to several hours, depending on the size and complexity of the tattoo. The artist will use a tattoo machine to inject ink into the skin. The tattoo machine will make a buzzing sound and you may feel some discomfort, but it should not be unbearable.


If you start to feel overwhelmed or uncomfortable during your tattoo session, don't be afraid to take a break. The artist will be happy to accommodate you.

Aftercare

Once your tattoo is complete, the artist will apply a bandage to the area. It's important to keep the bandage on for the recommended amount of time, usually 24-48 hours. After removing the bandage, you'll need to keep the tattoo clean and moisturized. The artist will give you specific instructions on how to care for your new tattoo.

It's important to follow the artist's instructions carefully to ensure that your tattoo heals properly. If you have any concerns about the healing process, don't hesitate to contact the artist or your doctor.

Getting your first tattoo can be a rewarding experience. By following the tips in this guide, you can ensure that you have a positive and safe experience. Enjoy your new tattoo!




Getting a tattoo can be an exciting and rewarding experience.




Tips For Getting Your First Tattoo by Grace Divine

★★★★★ 5 out of 5
Language : English
File size : 781 KB
Text-to-Speech : Enabled
Enhanced typesetting: Enabled
Print length : 30 pages
Lending : Enabled
Screen Reader : Supported



How to Ace the Brainteaser Interview: The Ultimate Guide

Welcome to the ultimate guide on how to ace the brainteaser interview. In today's competitive job market, brainteasers have become an increasingly...



The Collected Works Of Homen Borgohain: A Literary Treasure Unveiled

In the realm of Assamese literature, there exists a towering figure whose words have left an indelible mark on the hearts and minds...