
Hurricane Preparedness for Home and Family: A Comprehensive Guide to Staying Safe During Storms

Hurricanes are mighty natural disasters, capable of causing widespread destruction and posing significant risks to human life and property. As hurricane season approaches, it's crucial for homeowners and families to be well-prepared to ensure their safety and well-being during these potentially devastating events. This comprehensive guide provides a detailed roadmap for hurricane preparedness, offering practical advice and essential information to help you safeguard your home and loved ones.



Hurricane Preparedness for the Home and Family: Preparing Your Home, Auto, Children, and Pets for a

Hurricane by Haskell Moore

4.8 out of 5

Language : English

File size : 17987 KB

Text-to-Speech : Enabled

Screen Reader : Supported

Enhanced typesetting : Enabled

Word Wise : Enabled

Print length : 127 pages



: Enabled

Phase 1: Preparation and Planning

1. Create an Emergency Plan

Lending

Developing a comprehensive emergency plan is the cornerstone of hurricane preparedness. This plan should outline the roles and responsibilities of each family member, evacuation routes, meeting places, communication methods, and emergency contacts. Ensure everyone in the household is familiar with the plan and regularly practice evacuation drills.

2. Secure Your Home

Protect your home by addressing potential hazards. Install hurricane shutters or reinforce windows and doors with plywood to prevent wind damage. Secure loose outdoor items, trim trees and shrubs, and remove any debris that could become projectiles during high winds.

3. Gather Essential Supplies

Prepare a comprehensive survival kit that includes non-perishable food, water (one gallon per person per day), a first-aid kit, essential medications, flashlights, batteries, a battery-powered radio, a whistle, and hygiene items. Store these supplies in easily accessible locations.

4. Protect Important Documents

Secure essential documents, such as passports, insurance policies, and financial records, in a waterproof and fireproof container. Consider digitizing these documents and storing them in a cloud-based service for added protection.

Phase 2: Evacuation

1. Monitor Weather Updates

Stay informed about approaching storms by regularly monitoring weather forecasts and official advisories. Pay attention to hurricane warnings and

evacuation Free Downloads issued by local authorities.

2. Evacuate when instructed

If an evacuation Free Download is issued for your area, adhere to it promptly. Travel to designated evacuation shelters or make arrangements to stay with friends or family in a safe location.

3. Follow Evacuation Routes

Choose the safest evacuation routes as outlined by local authorities. Avoid driving through flooded areas and stay clear of downed power lines or

debris.

Phase 3: Sheltering

1. Stay Informed Inside

Once you have reached shelter, continue monitoring weather updates and follow instructions from authorities. Stay indoors in a safe location, such as a designated shelter or an interior room on the lowest level of your home.

2. Secure Your Surroundings

Close all windows and doors to prevent water intrusion and secure loose indoor items to prevent flying debris.

3. Conserve Resources

Water and food supplies are limited during a hurricane. Ration these resources carefully and limit unnecessary usage.

Phase 4: Aftermath and Recovery

1. Assess Damage

Once the storm has passed, inspect your home for damage. Document any damages with photos or videos for insurance purposes.

2. Contact Insurance Company

Contact your insurance company promptly to report any damages and initiate the claims process.

3. Seek Medical Attention

If you or your family members have sustained any injuries, seek medical attention immediately.

4. Clean Up and Repair

Start the cleanup process by removing debris, repairing damaged areas, and pumping out any standing water. Contact reputable contractors for major repairs.

Hurricane preparedness is a crucial aspect of safeguarding your home and family during these potentially devastating events. By following the guidance outlined in this comprehensive guide, you can take proactive steps to ensure the safety and well-being of your loved ones. Remember to create an emergency plan, secure your home, gather essential supplies, evacuate when instructed, shelter safely, and navigate the aftermath responsibly. Embrace these preparedness measures to increase your resilience to hurricanes and minimize the potential risks they pose.


Hurricane Preparedness for the Home and Family: Preparing Your Home, Auto, Children, and Pets for a Hurricane by Haskell Moore

★ ★ ★ ★ 4.8 out of 5




Language : English
File size : 17987 KB
Text-to-Speech : Enabled
Screen Reader : Supported
Enhanced typesetting : Enabled
Word Wise : Enabled
Print length : 127 pages
Lending : Enabled





How to Ace the Brainteaser Interview: The Ultimate Guide

Welcome to the ultimate guide on how to ace the brainteaser interview. In today's competitive job market, brainteasers have become an increasingly...



The Collected Works Of Homen Borgohain: A Literary Treasure Unveiled

In the realm of Assamese literature, there exists a towering figure whose words have left an indelible mark on the hearts and minds...